Train Wheel Out-Of-Roundness (OOR) and Machine Learning-Vibration Based Fault Diagnosis: A Review

Yasser Yusran¹, I Wayan Suweca², Yunendar Aryo Handoko³

^{1,2,3}Mechanical Engineering Department, Faculty of Mechanical and Aerospace Engineering, Institut Teknologi Bandung Jalan Ganesa No. 10, Bandung 40132, Indonesia

Article Info

Article history:

Received April 21, 2024 Revised April 28, 2024 Accepted April 30, 2024 Published April 30, 2024

Keywords:

Fault diagnosis Machine learning Train wheel out-of-roundness Vibration

ABSTRACT

This article aims to give a complete review of previous and current research on numerous types of out-of-roundness (OOR) failures in train wheels, as well as diagnostic approaches based on machine learning and vibration data. The study provides a comprehensive overview of the current state of research by categorizing reviews into three primary domains: (1) types of OOR failures in train wheels, (2) fault diagnosis methodologies, and (3) the use of machine learning and vibration data to diagnose train wheel OOR failures. Initially, the study investigates the characteristics, causes, and consequences of railway wheel OOR failures, including their impact on vibrations. It then dives further into diagnostic methods, comparing the effectiveness of statistical methods to machine learning-based methods for diagnosing failures. Furthermore, the study addresses current advances in machine learning and vibration-based diagnostic methods to diagnose train wheel OOR failures, providing information on their applications and results. This article highlights that by utilizing machine learning methods with vibration data offers a promising way for accurately diagnosing OOR faults in train wheels and predicting their potential failure and remaining useful life, resulting to enhanced maintenance efficiency and less downtime.

Corresponding Author:

Yasser Yusran Mechanical Engineering Department, Faculty of Mechanical and Aerospace Engineering Institut Teknologi Bandung 40132 Bandung, Jawa Barat, Indonesia Email: 23122028@mahasiswa.itb.ac.id

INTRODUCTION

Train wheel has a vital role in the safe and reliable operation of railways. It is responsible for supporting the weight of the train, transmitting traction, ensuring stability and guidance on the tracks. One of the most common problems with train wheels is out-of-roundness (OOR), which can result in rail damage and sleeper cracking, as well as high-cycle fatigue of wheels and other vehicle components (X. Z. Liu, 2019). Currently, railway operators mostly depend on visual inspections that are performed by experienced staff to identify train wheel OOR faults. Furthermore, they may find faults based on passenger complaints or reports of excessive vibration by drivers. In addition, frequent scheduled reprofiling of wheels based on engineering methods is conducted, even when no faults are specifically

identified. Although these methods may be working in specific situations, but they are essentially incapable of providing a quick and accurate fault diagnosis method for train wheel OOR faults.

Wheel OOR is dangerous because it can cause intense vibration and has the potential to impose damage to both track and vehicle components. It may further increase the likelihood of derailment and deteriorate ride comfort (X.-Z. Liu, 2019). In 2018, PT Kereta Api Indonesia (Persero), a leading railway operator in Indonesia, experienced a derailment, with wheelset OOR being one of the causes (Komite Nasional Keselamatan Transportasi Republik Indonesia, 2018). In 2019, *Havelländische Eisenbahn AG* (HVLE), one of the rail operators in Germany, collected the wheelset failure data and found that wheel OOR had the highest failure rate compared to another type of wheelset failure (Chi et al., 2020). Wheel OOR anomalies also had been often recorded in China high-speed railway operations over 10 years, from 2012 to 2022 (Chi et al., 2020).

Damage to the surface of the train wheel can be identified by analysing the wheel condition with some measurements such as ultrasonic testing (Pau, 2005), infrared camera (Verkhoglyad et al., 2008), acoustic emission (Thakkar et al., 2006), magnetic method (Zurek, 2006) and vibration (Li, 2022). Wheel OOR defects have a high correlation in impact vibration (Jing et al., 2021). Wheel OOR would result in impact loadings on operating railway vehicles and these impact loadings on vehicles may result in a series of abnormal vibrations, causing train performance to degrade and perhaps risking train operation safety. As speed and capacity of train increase, the impact loadings become higher, and railway vehicle impacts vibration problems from wheel OOR become more significant. In addition, the vibration-based condition monitoring could be done using wayside monitoring method (Ye et al., 2022). It could be done by installing sensors at one or several track sections, to monitor the wheel condition of all approaching wheel by analysing the rail vibration (Jelila & Pamuła, 2022)(Guedes et al., 2023). The wayside monitoring method will reduce the maintenance cost for train wheel monitoring because the number of sensors will be less than the on-board method that need one sensor for each train wheelset (Shaikh et al., 2023).

The manual diagnosis of vibration data which is done by the operator would be time-consuming and human-dependent (Ye et al., 2022). Besides that, the fault diagnosis results between one operator to each operator might be different. To ensure operational safety and service quality, it is imperative to establish fault diagnosis techniques that enable prompt detection of wheel out-of-round (OOR) faults. The use of artificial intelligence techniques such as machine learning to diagnose equipment faults has tested positive in the manufacturing industry (Lee et al., 2019). It has a high accuracy value in diagnosing equipment faults. In addition, the machine learning technique also could predict equipment failures and calculate the remaining useful of equipment life (Çinar et al., 2020). Thus, using vibration data and machine learning to diagnose wheel OOR faults could improve the efficiency and effectiveness of railway operation and maintenance. The purpose of this literature review is to collect, collate and review the important published research work in the implementation of machine learning for diagnosing train wheel OOR faults basedon vibration data. Starting with understanding the characteristics, causes, and consequences of OOR problems is critical for providing the safety and efficiency of railway operations. A complete study of previous and current studies can provide significant knowledge into the factors that influence OOR faults and their impact on train wheel performance. Furthermore, by comparing various fault diagnosis methods, including machine learning-based approaches, this review can assist identify the most effective techniques for accurately diagnosing and predicting the OOR failures. In addition, this review will be highly valuable for railway industry in establishing predictive maintenance strategies to mitigate the risk of train wheel OOR failures. The article will be presented in the following order: (1) type of train wheel OOR faults, (2) classification of fault diagnosis methods, and (3) machine learning algorithms to diagnose equipment faults based on vibration data.

TRAIN WHEEL OUT-OF-ROUNDNESS (OOR) FAULTS

During rail vehicle operation, the train exhibits two types of wear (Braghin et al., 2009): changes in the transversal profile, known as regular wear, and the formation of periodic wear patterns in the circumferential direction, known as irregular wear or wheel out-of-roundness (OOR). Regular wear is caused by modest fluctuations in contact forces and creepages caused by the wheelset's longitudinal and lateral motion on the track. On the other hand, wheel OOR is caused by rapid fluctuations in wheel-rail contact conditions, which could be caused by train-track interaction.

The various types of irregular wear or wheel out-of-round (OOR) faults (J. C. O. Nielsen & Johansson, 2000) are compiled in Figure 1. Train wheel wear can cause changes in both the transverse and circumferential profiles of the wheel. The transverse profile change is commonly known as regular wear, which refers to the deterioration mechanisms that cause a change in the profile across the wheel. The circumferential profile change is usually known as irregular wear or out-of-roundness (OOR). The wheel OOR is could be presented as circular irregularity of the wheel circumference or discrete tread defects (J. Nielsen, 2009).

The circular irregularity can be further divided into periodic and stochastic irregularities based on the dominant wavelengths present. If there are limited dominant wavelengths, it is considered periodic irregularity, and if there are many, it is referred to as stochastic irregularity (Peng, 2020). Periodic irregularity can be subdivided into eccentricity, wheel polygonization, and wheel roughness. Eccentricity is a 1-order problem in circular irregularity, while wheel polygonization and roughness have multiple orders. Wheel polygonization typically has longer wavelengths and higher amplitudes, while wheel roughness features shorter wavelengths and smaller amplitudes (Peng, 2020). Discrete tread defects include wheel tread flats, wheel tread spalling, and wheel tread shelling. For detailed explanation, Figure 2 shows the types of OOR faults in pictures or illustrations and Table 1 explains the differences between each type faults based on its characteristics, causes, and effects (including the effects on the vibration generated).

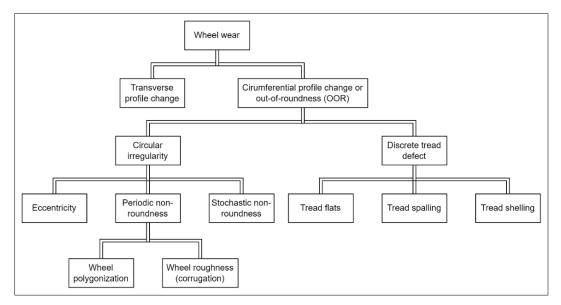


Figure 1. Classification of OOR faults (Peng, 2020)




Figure 2. The pictures of OOR faults classification (a) Eccentricity (Kang et al., 2022), (b) Stochastic non-roundness (Jing et al., 2022), (c) Wheel polygonization (Peng, 2020), (d) Wheel roughness (Chiello et al., 2019), (e)Wheel tread flat (J. C. O. Nielsen et al., 2015), (f)(g) Wheel tread spalling (C. Liu et al., 2022)(Chong et al., 2010), (h)(i) Wheel tread shelling (Chong et al., 2010)(Papaelias et al., 2016)

OOR faults	Characteristics	Causes	Effects
Eccentricity	center deviates from its mass center or	 Improper machining, inaccurate assembly, poor material quality (Kang et al., 2022) Incorrect wheel fixation during profiling or reprofiling (J. C. O. Nielsen & Johansson, 2000) 	 Produces vertical vibrations with amplitudes that increase as the train speed increases, while normal wheel is approximately zero (Lv et al., 2017) At a certain speed, the frequency of eccentricity vibration will approach the natural frequency of the vehicle, causing resonance in the car body and increasing the vertical vibration significantly (Lv et al., 2017)
Wheel polygonization	deviation (Sun et al., 2021)Defect properties for wavelength is from 140 mm to entire circle and amplitude is	 Fixed-frequency mechanisms such as vehicle speed, wheelset and local rail flexibility, wheelset imbalance, material hardness, self- induced vibration, and wheel flat(Peng, 2020) Various suspension, material, machining or track factors(Fröhling et al., 2019) 	 The root mean square (RMS) value of the vertical acceleration with a polygonal wheel is 4-8 times higher than a normal wheel (Sun et al., 2021) The vertical load spectrum on the railway vehicle's suspension and structural components is increased by polygonized wheel which effect the components break more quickly and prematurely (Fröhling et al., 2019) In high-speed, the vehicle's safety potentially be jeopardized (Xiaoyi et al., 2018)
Wheel roughness (corrugation)	 deviation (Bracciali & Cascini, 1997) Defect properties for wavelength is from 30 -80 mm and amplitude is around 10 μm (Peng, 2020) 	- During tread braking, hot spots arise in some regions. When the cooling phase, it will generate valleys and corrugation pattern (J. Nielsen, 2009)	 The energy (covariance) of vertical acceleration signals of corrugation wheel is 2-5 times higher than normal wheel (Bracciali & Cascini, 1997) The movement of a corrugated wheel along the track generates acoustic waves as a result of the vibration caused by the ridges and valleys on the tread (Bracciali & Cascini, 1997) Increasing dynamic load and produce wavy motion in vertical (Srivastava et al., 2016).
Stochastic (non-periodic) non-roundness	- Circular tread defects with non-periodic intervals (Peng, 2020)	- Irregular wear or damage to the wheel tread, manufacturing defects, and uneven loading or braking forces on the wheel (Jing et al., 2022)	 Effects two parameters in vertical displacement irregularity which are increasing the amplitude of wheel OOR until 200 times compared to periodic non-roundness and creating random (non-constant) value for phase angel (Jing et al., 2022) It can cause the train to vibrate and produce excessive noise (Jing et al., 2022) The uneven loading and contact between the non-round wheel and the track can cause increased wear and tear on both the wheel and the track (Jing et al., 2022)
Wheel tread flats	A discrete defect that happens when a piece of the wheel tread flattens (J. C. O. Nielsen & Johansson, 2000)	Excessive braking force in comparison to available wheel/rail friction [16]. It could be because the brakes are incorrectly set, frozen, malfunctioning or areas where wheel/rail friction is accidentally low (Ye et al., 2020)	 It causes impact vibration, which produces a spike that is approximately 4 times larger in peak-to-peak value than normal vertical acceleration (Ye et al., 2020) The impact vibration can be harmful to both passengers and vehicle-track systems. Passengers may experience less comfort as result of the high-frequency vibrations and increased noise (Jing et al., 2021)
Wheel tread spalling	 cracks, leaving behind rough, pitted on wheel surface (J. Nielsen, 2009) The crack forms perpendicular and parallel to the wheel surface (Srivastava et al., 2016) 	 Cracking developed due phase transformation stress from the martensite formation of surface material (Srivastava et al., 2016) It can be caused by rolling contact fatigue (J. Nielsen, 2009), and by wheel/rail relative sliding (W. Liu et al., 2015) 	 The RMS and maximum amplitude (peak) value of vertical vibration will increase with the severity of the spalling defect. The RMS and peak values are about 2-3 times higher than the value of the normal wheel (G. Xu et al., 2021) (Yan et al., 2021) It produces impact vibration that reduces the life of vehicle-track components and has an impact on railway safety and passenger comfort (Wang et al., 2013)
Wheel tread shelling	(greater than 5 mm) metal from the wheel tread [35].	 Caused by excessive normal contact and shear stress, which leads fatigue cracks (Chong et al., 2010) Happens as a result of subsurface fatigue due to excessive contact stress or the presence of nonmetallic impurities within the rail or wheel surface (Srivastava et al., 2016) 	 The RMS value of vertical vibration is about 2-3 times higher than the value of the normal wheel and followed by large maximum peak value in high frequency (Papaelias et al., 2016) It may cause irregularities on the rail-wheel surface, increase dynamic load, degrade riding quality, increase vibration, and trigger derailments(Srivastava et al., 2016)

Table 1. Differences of OOR faults based on characteristics, causes, and effects.

FAULT DIAGNOSIS METHODS

In the train wheel out-of-roundness (OOR) fault section, it was explained that all OOR defects in the train wheel will result in certain changes in vertical vibration. After the OOR defects are detected through vertical vibration, the fault diagnosis is then carried out in order to identify the specific type and location of the OOR defect. There are three main methods of fault diagnosis in dynamic system which are model based fault diagnosis, knowledge based fault diagnosis and data-driven based fault diagnosis. These methods are gathered in Figure 3.

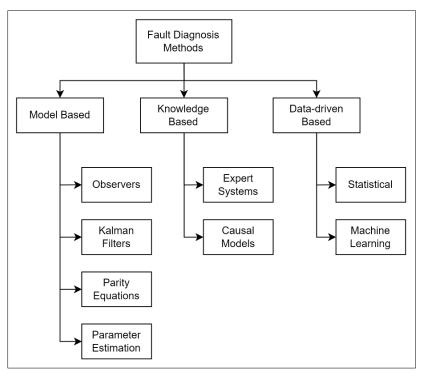


Figure 3. Fault diagnosis methods classification (Escobet et al., 2019)

Model based Fault Diagnosis

The model based fault diagnosis compares a measured signal, the actual plant output, and its estimation computed in terms of an explicit mathematical model of the system under normal operational conditions (Escobet et al., 2019). Figure 4 describes the stages of model-based fault diagnosis.

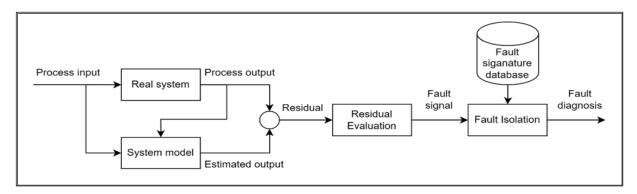


Figure 4. Block diagram of model based fault diagnosis (Escobet et al., 2019)

The difference between measured and estimated output is known as the residual or error; these residuals should be zero when the system is operating normally and should vary from zero when a malfunction develops. As a result, the faults are discovered by applying a (fixed or variable) threshold to the residual. When a fault is identified, the fault signal is compared to a fault signature database to appropriately diagnose the fault. Observers, Kalman filters, parity equations, and parameter estimates are the four techniques used in model-based fault diagnostics (Escobet et al., 2019). The observer technique generates a set of residuals to detect and uniquely identify various faults (Venkatasubramanian, Rengaswamy, Kavuri, et al., 2003). Kalman Filter's prediction error can be employed as a fault detection residual; its mean is zero if no faults exist and becomes nonzero if faults exist (Escobet et al., 2019). Parity equations are obtained by rearranging or direct manipulation of the state space or the input–output model of the system (Escobet et al., 2019). Parameter estimation, which involves applying identification methods to identify a linear or nonlinear model of the system (Venkatasubramanian, Rengaswamy, Kavuri, et al., 2003).

Knowledge based Fault Diagnosis

Knowledge based fault diagnosis is also known as qualitative model-based fault diagnosis because the input-output relationships are stated in terms of qualitative functions focusing on different units in a system (Venkatasubramanian, Rengaswamy, & Kavuri, 2003). The knowledge based fault diagnosis relies on a large volume of historical data available to extract a to extract a knowledge base, explicitly representing the dependency of system variables (Fadzail et al., 2022). Figure 5 depicts a knowledge-based block diagram for diagnosing the type of fault condition in the system.

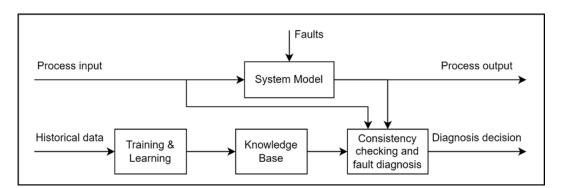


Figure 5. Block diagram of knowledge based fault diagnosis (Fadzail et al., 2022)

According to Figure 5, it begins with historical training and learning data to build the knowledge base before moving on to the classifier. Simultaneously, the system model will process the inputs and faults to produce the output. Finally, the consistency of the system's input and output will be evaluated against the knowledge base to decide the diagnosis. This method employs two main techniques: expert systems and causal models (Escobet et al., 2019). Expert systems are knowledge-based procedures that are more similar to human problem-solving in style, and they are used to replicate the reasoning of

human experts when diagnosing faults (Escobet et al., 2019). Another knowledge-based technique is the use of causal models in the modelling of fault-symptom relationships, such as signed direct graph (digraphs) and fault tree analysis (FTA) (Escobet et al., 2019).

Data-driven based Fault Diagnosis

The data-driven based fault diagnosis uses information gathered by sensors and actuators in a dynamic system to extract valuable knowledge. The growth of technology, such as the Internet of Things (IoT), has increased the importance of this method. Data obtained may be used to analyse component degradation or to develop behavioural models from data, diagnose the faults and estimate its remaining useful lifetime (RUL) (P. Nunes, J. Santos, 2023). Figure 6 illustrates the schematic of data-driven based fault diagnosis.

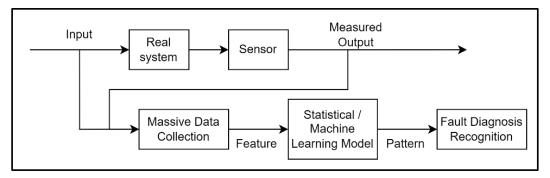


Figure 6. Block diagram of data-driven based fault diagnosis (Gonzalez-Jimenez et al., 2021)

Following Figure 6, the data obtained from sensors and actuators becomes a collection of big data that will be extracted into some data features. These features are analysed by using a computational model, either statistical model or machine learning (ML) model, to find a hidden pattern that presents information about the system condition, including failure diagnosis information. Statistical approaches focus on identifying faults based on the distribution of variables during the working process, whereas ML is a subfield of artificial intelligent (AI) that provides methodologies for dealing with high-dimensional data and extracting hidden relationships between data in non-linear and complex systems (Carvalho et al., 2019).

Table 2 compares the advantages and limitations of three fault diagnostic methods: model based, knowledge based, and data-driven based. Table 2 shows that data-driven fault diagnosis offers several advantages over model- or knowledge-based methodologies. In addition, section of this paper also indicating OOR faults in train wheel are highly connected to vertical vibration data. Furthermore, the following section of this review will investigate vibration data-driven based fault diagnosis, with a focus on machine learning techniques, which are one of the approaches used in the application of data-based failure diagnosis.

Fault Diagnosis Method	Advantages	Limitations
Model based	2019)Models can be reused (Ran et al., 2019)Have some control over the behaviour of	 Real-case system is often too stochastic and complex to model (Ran et al., 2019) Many mathematics assumptions must be evaluated (Ran et al., 2019) Several physical parameters must be determined (Ran et al., 2019) The model can be influenced by changes in structural dynamics and operational conditions (Ran et al., 2019) Noises and disruptions in measurement can lead to incorrect fault diagnosis (Escobet et al., 2019) Inability to detect a new fault that has not been specifically modelled (Escobet et al., 2019)
Knowledge based	information (Ran et al., 2019)	 Time-consuming and costly for large-scale systems (Ran et al., 2019) There is not available knowledge from new faults (Escobet et al., 2019)
Data-driven based	 (Escobet et al., 2019) Can learn the overall system's behaviour with only a few datasets (Escobet et al., 2019) It is possible to detect new issues or faults with insufficient data (Escobet et al., 2019) 	 The statistical technique relies on the assumption that parameters have a known distribution, which may approximate the true behaviour (Gao et al., 2015) A large volume of data is necessary (Gonzalez-Jimenez et al., 2021) Platform for data storage is required (Gonzalez-Jimenez et al., 2021) High computational resources (Gonzalez-Jimenez et al., 2021)

Table 2. Advantages and limitations of fault diagnosis methods

MACHINE LEARNING-VIBRATION BASED OOR FAULT DIAGNOSIS

The data-driven based fault diagnosis is divided into two types of analytical techniques: statistical and machine learning techniques. A statistical method is used by initially building an empirical model of the normal behaviour of components, followed by some variable ranking test (such as e.g. data variance, Pearson correlation coefficient, relief algorithm, fisher score, class separability, chi-squared or χ^2 , information gain and gain ratio (Zhang et al., 2011)) are used to determine if the data under consideration corresponds to equipment condition classification (P. Nunes, J. Santos, 2023). A machine learning (ML) method is used to create a normal behaviour model utilizing data from an output

monitoring sensor (Krummenacher et al., 2018). To determine maintenance activities, ML approaches could model very complex systems with multiclassification of equipment state and compare the predicted sensor value with the actual sensor value (P. Nunes, J. Santos, 2023). Table 3 compares the advantages and limits of statistical and machine learning methods.

Data-driven Based Fault Diagnosis	Advantages	Limitations		
Statistical methods	 Easy to understand (noncomplex calculation) (Zhang et al., 2011) Lower computational cost (Zhang et al., 2011) 	 Relies on the assumption that parameters have a known distribution, which may approximate the true behaviour. Does not consider the non-linearity of the data (Guedes et al., 2023) Time invariant, while most of the real processes are time-varying (Venkatasubramanian, Rengaswamy, Yin, et al., 2003) 		
Machine learning methods	 Possible to detect new issues or faults with insufficient data (Escobet et al., 2019) Can describe very complex and non-linear systems with great accuracy in defect identification (Venkatasubramanian, Rengaswamy, Yin, et al., 2003) Capable of diagnosing, predicting failure, and calculating the lifetime of equipment (Dalzochio et al., 2020) 	 A large volume of training data is necessary for some ML methods (Gao et al., 2015) High computational resources (Gonzalez- Jimenez et al., 2021) 		

Table 3. Advantages and limitations of statistical and machine learning methods

As listed in Table 3, the machine learning method has more benefits than the statistical method. In addition, in the era of Industry 4.0, artificial intelligence such as machine learning methods could help humans in decision making and make the job more efficient with high accuracy result. So, we will study the machine learning approach in better detail.

Machine Learning Techniques

Machine learning (ML) approaches are data-driven learning methods that employ historical data to train software to make generalized predictions. These models may automatically learn how to solve problems of many types and dimensionalities, ranging from hundreds to only a few input features (Nacchia et al., 2021). ML is classified into four types in data-driven fault diagnostics (Achouch et al., 2022), which are supervised learning, unsupervised learning, reinforcement learning, and deep learning. The types of supervised and unsupervised learning intended to predict or describe existing relationships in a dataset are said to be supervised when the dependent variable is available and unsupervised when it is not. Whereas reinforcement learning is a computational approach that learns from the interaction with the environment, which means determining how the agents in a system can perform actions in their environment to maximize the cumulative rewards. Deep learning (DL) is a type of artificial neural network (ANN). It is a broad category of approaches that may be applied to both supervised and unsupervised by brain activity, and its major purpose is to learn from unstructured or unlabelled data by employing one or more layers to extract higher-level characteristics

from raw input step by step. Deep learning techniques may be used on industrial equipment in a variety of contexts, including fault diagnosis, failure prediction, and so on. There are a lot of ML algorithms that could be used to several stages of predictive maintenance, such as diagnosis, prognosis, and estimation of useful life. Figure 7 shows the taxonomy of machine learning algorithms that gathered from some literatures (Achouch et al., 2022)(Sohail et al., 2023)(Tiboni et al., 2022)(Abid et al., 2021). The taxonomy highlights the connection among classes of algorithms.

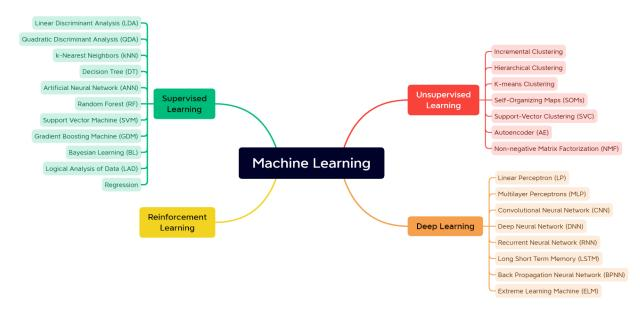


Figure 7. Taxonomy of machine learning algorithms

Machine Learning-Vibration based OOR Fault Diagnosis

OOR faults in train wheel, as discussed in section 2, are strongly related to the vertical vibration of the wheelset dynamic system. Additionally, vibration data is the most frequently utilized type of data in mechanical equipment condition monitoring, including rotating equipment (Tiboni et al., 2022). Analysis of vibration data using traditional statistical methods often requires a significant amount of time and computational complexity. One solution to this problem is to use machine learning approaches for processing vibration data, such as when diagnosing and even predicting the OOR faults. There has been some research in recent years on the application of machine learning to analyse vibration data in the diagnosis of OOR defects, which is summarized in Table 4.

Table 4 shows that most of the research was focused on the application of machine learning to identify a single type of defect with a vibration based OOR fault. Diagnosing multiple failures is more challenging than a single failure, as all OOR failures will influence vertical vibration, so an effective ML algorithm is needed to identify the differences in vibration resulting from different OOR failures, for resulting an accurate diagnosis fault. According to Table 4, not all researchers utilized vibration data that acquired from acceleration measurements; instead, some researchers used data from displacement and impact loads measurements to analyse vertical vibration caused by OOR failures. These data were

acquired from field observations, test-rig experiments, and multibody-dynamic software simulation. In addition, the machine learning algorithms used are quite varied even though the SVM and DNN algorithms were used in more than one study. Most of the use of ML algorithms was in the failure diagnosis stage only, although there was one study for estimating the remaining useful life (RUL).

OOR Faults	Measured signal	Source	ML Algorithm	ML Task	Ref.
General defect	Impact load	Field	SVM and SVR	Fault detection and RUL estimation	(Wang et al., 2018)
Spalling	Acceleration	Field (depot)	kNN-GBDT	Fault diagnosis	(Kou et al., 2018)
Flat, shelling, non-roundness	Impact loadWheel profile	- Field - Maintenance history data	SVM, DNN	Fault diagnosis	(Krummenacher et al., 2018)
General defect	Displacement	Field	BL	Fault detection	(Ni & Zhang, 2021)
Polygonization	Acceleration	Field	GMPSO- MKELM	Fault diagnosis	(Xie et al., 2022)
Axle crack, wheel flat, non-roundness, and multi-defects	- Acceleration	- Simulation - Test-rig	Light-GBM	Fault diagnosis	(Xiong et al., 2022)
General defect	Impact load	Field	LAD	Fault detection	(Osman & Yacout, 2022)
Polygonization	Acceleration	- Simulation - Test-rig	QPSO-SVM	Fault diagnosis	(M. Xu & Yao, 2023)
Flat, spalling	Displacement	Field	NMF, MLP- AE	Fault diagnosis	(Wan et al., 2023)
Flat	Acceleration	Field	DNN	Fault diagnosis	(Ye et al., 2023)

Table 4. Summary of ML application for vibration based OOR fault diagnosis.

CONCLUSION

This paper conducted and addressed extensive evaluations of previous and current research work on wheel OOR faults and machine learning-vibration based fault diagnostics. The characteristics, factors influencing, and operation effects (including vibration features) caused by wheel OOR faults were given and examined in depth. The fault diagnosis methods, namely model-based, knowledge-based, and data-driven techniques was also described and deliberated. In-depth surveys of machine learning approaches for diagnosing equipment failure were also provided. Machine learning-based fault diagnosis is more capable, reliable, and accurate than other fault diagnosis methods such as statistical-based fault diagnosis, perhaps even the best when compared to model- and knowledge-based fault diagnosis. ML-based fault diagnosis could be used in complex and nonlinear systems and it is much simpler and easier to implement as it does not require system modelling. ML-based fault diagnosis is used to analyse data from equipment monitoring results. Whereas, wheel OOR faults have a significant relationship to vertical vibration in railway vehicle operation. So, by integrating machine learning techniques and vibration data, it is feasible to diagnose OOR faults in train wheel better and more accurately. Furthermore, the use of ML and vibration data may predict the failure and remaining useful life of the train wheel. Current research for machine learning and vibration-based train wheel OOR

failure diagnosis is still not well established, and more research needs to be done. The requirement for a large amount of data to create machine learning models is a challenge, because in the actual world, fault data from sensor monitoring will almost likely be less than normal condition monitoring data (unbalanced data). Furthermore, research into the application of machine learning-vibration techniques to identify several train wheel OOR faults is required to determine the optimal machine learning method. This type of study can also include railway operator industries, increasing train wheel maintenance strategies more effective and efficient.

REFERENCES

- Abid, A., Khan, M. T., & Iqbal, J. (2021). A review on fault detection and diagnosis techniques: basics and beyond. *Artificial Intelligence Review*, 54(5), 3639–3664. https://doi.org/10.1007/s10462-020-09934-2
- Achouch, M., Dimitrova, M., Ziane, K., Sattarpanah Karganroudi, S., Dhouib, R., Ibrahim, H., & Adda, M. (2022). On Predictive Maintenance in Industry 4.0: Overview, Models, and Challenges. *Applied Sciences (Switzerland)*, 12(16). https://doi.org/10.3390/app12168081
- Bracciali, A., & Cascini, G. (1997). Detection of corrugation and wheelflats of railway wheels using energy and cepstrum analysis of rail acceleration. *Proceedings of the Institution of Mechanical Engineers, Part F: Journal of Rail and Rapid Transit, 211*(2), 109–116. https://doi.org/10.1243/0954409971530950
- Braghin, F., Bruni, S., & Lewis, R. (2009). 6 Railway wheel wear. In R. Lewis & U. Olofsson (Eds.), *Wheel–Rail Interface Handbook* (pp. 172–210). Woodhead Publishing. https://doi.org/10.1533/9781845696788.1.172
- Carvalho, T. P., Soares, F. A. A. M. N., Vita, R., Francisco, R. da P., Basto, J. P., & Alcalá, S. G. S. (2019). A systematic literature review of machine learning methods applied to predictive maintenance. *Computers and Industrial Engineering*, 137(September), 106024. https://doi.org/10.1016/j.cie.2019.106024
- Chi, Z., Lin, J., Chen, R., & Huang, S. (2020). Data-driven approach to study the polygonization of high-speed railway train wheel-sets using field data of China's HSR train. *Measurement: Journal* of the International Measurement Confederation, 149, 107022. https://doi.org/10.1016/j.measurement.2019.107022
- Chiello, O., Le Bellec, A., Pallas, M. A., Munoz, P., & Janillon, V. (2019). Characterisation of wheel/rail roughness and track decay rates on a tram network. *INTER-NOISE 2019 MADRID - 48th International Congress and Exhibition on Noise Control Engineering*. https://doi.org/https://hal.science/hal-02305430
- Chong, S. Y., Lee, J. R., & Shin, H. J. (2010). A review of health and operation monitoring technologies for trains. *Smart Structures and Systems*, 6(9), 1079–1105. https://doi.org/10.12989/sss.2010.6.9.1079
- Çinar, Z. M., Nuhu, A. A., Zeeshan, Q., Korhan, O., Asmael, M., & Safaei, B. (2020). Machine learning in predictive maintenance towards sustainable smart manufacturing in industry 4.0. Sustainability (Switzerland), 12(19). https://doi.org/10.3390/su12198211
- Dalzochio, J., Kunst, R., Pignaton, E., Binotto, A., Sanyal, S., Favilla, J., & Barbosa, J. (2020). Machine learning and reasoning for predictive maintenance in Industry 4.0: Current status and challenges. *Computers in Industry*, 123, 103298. https://doi.org/10.1016/j.compind.2020.103298
- Escobet, T., Bregon, A., Pulido, B., & Puig, V. (2019). Fault Diagnosis of Dynamic Systems: Quantitative and Qualitative Approaches. In *Fault Diagnosis of Dynamic Systems: Quantitative and Qualitative Approaches*. https://doi.org/10.1007/978-3-030-17728-7
- Fadzail, N. F., Mat Zali, S., Mid, E. C., & Jailani, R. (2022). Application of Automated Machine Learning (AutoML) Method in Wind Turbine Fault Detection. *Journal of Physics: Conference*

Series, 2312(1). https://doi.org/10.1088/1742-6596/2312/1/012074

- Fröhling, R., Spangenberg, U., & Reitmann, E. (2019). Root cause analysis of locomotive wheel tread polygonisation. *Wear*, 432–433(April). https://doi.org/10.1016/j.wear.2019.05.026
- Gao, R., Wang, L., Teti, R., Dornfeld, D., Kumara, S., Mori, M., & Helu, M. (2015). Cloud-enabled prognosis for manufacturing. *CIRP Annals Manufacturing Technology*, 64(2), 749–772. https://doi.org/http://dx.doi.org/10.1016/j.cirp.2015.05.011
- Gonzalez-Jimenez, D., Del-Olmo, J., Poza, J., Garramiola, F., & Madina, P. (2021). Data-driven fault diagnosis for electric drives: A review. *Sensors*, *21*(12). https://doi.org/10.3390/s21124024
- Guedes, A., Silva, R., Ribeiro, D., Vale, C., Mosleh, A., Montenegro, P., & Meixedo, A. (2023). Detection of Wheel Polygonization Based on Wayside Monitoring and Artificial Intelligence. *Sensors*, 23(4). https://doi.org/10.3390/s23042188
- Jelila, Y. D., & Pamuła, W. (2022). Detection of Tram Wheel Faults Using MEMS-Based Sensors. Sensors, 22(17). https://doi.org/10.3390/s22176373
- Jing, L., Liu, Z., & Liu, K. (2022). A mathematically-based study of the random wheel-rail contact irregularity by wheel out-of-roundness. *Vehicle System Dynamics*, 60(1), 335–370. https://doi.org/10.1080/00423114.2020.1815809
- Jing, L., Wang, K., & Zhai, W. (2021). Impact vibration behavior of railway vehicles: a state-of-the-art overview. *Acta Mechanica Sinica/Lixue Xuebao*, *37*(8), 1193–1221. https://doi.org/10.1007/s10409-021-01140-9
- Kang, X., Chen, G., Song, Q., Dong, B., Zhang, Y., & Dai, H. (2022). Effect of wheelset eccentricity on the out-of-round wheel of high-speed trains. *Engineering Failure Analysis*, 131(August 2021), 105816. https://doi.org/10.1016/j.engfailanal.2021.105816
- Komite Nasional Keselamatan Transportasi Republik Indonesia. (2018). Laporan Akhir KNKT.18.03.05.02. In *Laporan Investigasi Kecelakaan Perkeretaapian*. https://knkt.go.id/Repo/Files/Laporan/Perkeretaapian/2018/KNKT.18.03.05.02.pdf
- Kou, L., Qin, Y., & Zhao, X. (2018). An Integrated Model of kNN and GBDT for Fault Diagnosis of Wheel on Railway Vehicle. Proceedings - 2018 Prognostics and System Health Management Conference, PHM-Chongqing 2018, 432–436. https://doi.org/10.1109/PHM-Chongqing.2018.00080
- Krummenacher, G., Ong, C. S., Koller, S., Kobayashi, S., & Buhmann, J. M. (2018). Wheel Defect Detection with Machine Learning. *IEEE Transactions on Intelligent Transportation Systems*, 19(4), 1176–1187. https://doi.org/10.1109/TITS.2017.2720721
- Lee, W. J., Wu, H., Yun, H., Kim, H., Jun, M. B. G., & Sutherland, J. W. (2019). Predictive maintenance of machine tool systems using artificial intelligence techniques applied to machine condition data. *Procedia CIRP*, 80, 506–511. https://doi.org/10.1016/j.procir.2018.12.019
- Li, C. (2022). Wheel Polygon Detection Based on Vibration-Impact Analyses of Bogie Components. *ICRT 2021 - Proceedings of the 2nd International Conference on Rail Transportation*, 267–275. https://doi.org/10.1061/9780784483886.030
- Liu, C., Xu, J., Wang, K., Liao, T., & Wang, P. (2022). Numerical investigation on wheel-rail impact contact solutions excited by rail spalling failure. *Engineering Failure Analysis*, 135(February), 106116. https://doi.org/10.1016/j.engfailanal.2022.106116
- Liu, W., Ma, W., Luo, S., Zhu, S., & Wei, C. (2015). Research into the problem of wheel tread spalling caused by wheelset longitudinal vibration. *Vehicle System Dynamics*, *53*(4), 546–567. https://doi.org/10.1080/00423114.2015.1008015
- Liu, X.-Z. (2019). Railway Wheel Out-of-Roundness and Its Effects on Vehicle–Track Dynamics: A Review. Data Mining in Structural Dynamic Analysis, 41–64. https://doi.org/10.1007/978-981-15-0501-0_3
- Liu, X. Z. (2019). Railway Wheel Out-of-Roundness and Its Effects on Vehicle-Track Dynamics: A Review. *Data Mining in Structural Dynamic Analysis: A Signal Processing Perspective*, 41–64. https://doi.org/10.1007/978-981-15-0501-0_3
- Lv, K., Wang, K., Chen, Z., Cai, C., & Guo, L. (2017). Influence of Wheel Eccentricity on Vertical Vibration of Suspended Monorail Vehicle : Experiment and Simulation. *Shock and Vibration*. https://doi.org/10.1155/2017/1367683
- Moyar, G. J., & Stone, D. H. (1991). An analysis of the thermal contributions to railway wheel shelling.

Wear, 144(1-2), 117-138. https://doi.org/10.1016/0043-1648(91)90010-R

- Nacchia, M., Fruggiero, F., Lambiase, A., & Bruton, K. (2021). A systematic mapping of the advancing use of machine learning techniques for predictive maintenance in the manufacturing sector. *Applied Sciences (Switzerland)*, *11*(6), 1–34. https://doi.org/10.3390/app11062546
- Ni, Y. Q., & Zhang, Q. H. (2021). A Bayesian machine learning approach for online detection of railway wheel defects using track-side monitoring. *Structural Health Monitoring*, 20(4), 1536–1550. https://doi.org/10.1177/1475921720921772
- Nielsen, J. (2009). 8 Out-of-round railway wheels. In R. Lewis & U. Olofsson (Eds.), *Wheel–Rail Interface Handbook* (pp. 245–279). Woodhead Publishing. https://doi.org/10.1533/9781845696788.1.245
- Nielsen, J. C. O., & Johansson, A. (2000). Out-of-round railway wheels-a literature survey. *Proceedings* of the Institution of Mechanical Engineers, Part F: Journal of Rail and Rapid Transit, 214(2), 79–91. https://doi.org/10.1243/0954409001531351
- Nielsen, J. C. O., Lombaert, G., & François, S. (2015). A hybrid model for prediction of ground-borne vibration due to discrete wheel/rail irregularities. *Journal of Sound and Vibration*, 345, 103–120. https://doi.org/10.1016/j.jsv.2015.01.021
- Osman, H., & Yacout, S. (2022). Condition-based monitoring of the rail wheel using logical analysis of data and ant colony optimization. *Journal of Quality in Maintenance Engineering*, 29(2), 377–400. https://doi.org/10.1108/JQME-01-2022-0004
- P. Nunes, J. Santos, E. R. (2023). Challenges in predictive maintenance A review. *CIRP Journal of Manufacturing Science and Technology*, 40, 53–67. https://doi.org/10.1016/j.cirpj.2022.11.004
- Papaelias, M., Amini, A., Huang, Z., Vallely, P., Dias, D. C., & Kerkyras, S. (2016). Online condition monitoring of rolling stock wheels and axle bearings. *Proceedings of the Institution of Mechanical Engineers, Part F: Journal of Rail and Rapid Transit, 230*(3), 709–723. https://doi.org/10.1177/0954409714559758
- Pau, M. (2005). Ultrasonic waves for effective assessment of wheel-rail contact anomalies. *Proceedings of the Institution of Mechanical Engineers, Part F: Journal of Rail and Rapid Transit, 219*(2), 79–90. https://doi.org/10.1243/095440905X8808
- Peng, B. (2020). Mechanisms of railway wheel polygonization. University of Huddersfield.
- Ran, Y., Zhou, X., Lin, P., Wen, Y., & Deng, R. (2019). A Survey of Predictive Maintenance: Systems, Purposes and Approaches. XX(Xx), 1–36. http://arxiv.org/abs/1912.07383
- Shaikh, M. Z., Ahmed, Z., Chowdhry, B. S., Baro, E. N., Hussain, T., Uqaili, M. A., Mehran, S., Kumar, D., & Shah, A. A. (2023). State-of-the-Art Wayside Condition Monitoring Systems for Railway Wheels: A Comprehensive Review. *IEEE Access*, 11(December 2022), 13257–13279. https://doi.org/10.1109/ACCESS.2023.3240167
- Sohail, A., Cheema, M. A., Ali, M. E., Toosi, A. N., & Rakha, H. A. (2023). Data-driven approaches for road safety: A comprehensive systematic literature review. *Safety Science*, 158(August 2022). https://doi.org/10.1016/j.ssci.2022.105949
- Srivastava, J. P., Sarkar, P. K., & Ranjan, V. (2016). Effects of thermal load on wheel-rail contacts: A review. *Journal of Thermal Stresses*, *39*(11), 1389–1418. https://doi.org/10.1080/01495739.2016.1216060
- Sun, Q., Chen, C., Kemp, A. H., & Brooks, P. (2021). An on-board detection framework for polygon wear of railway wheel based on vibration acceleration of axle-box. *Mechanical Systems and Signal Processing*, 153, 107540. https://doi.org/10.1016/j.ymssp.2020.107540
- Thakkar, N. A., Steel, J. A., Reuben, R. L., Knabe, G., Dixon, D., & Shanks, R. L. (2006). Monitoring of rail-wheel interaction using Acoustic Emission (AE). *Advanced Materials Research*, 13–14, 161–168. https://doi.org/10.4028/0-87849-420-0.161
- Tiboni, M., Remino, C., Bussola, R., & Amici, C. (2022). A Review on Vibration-Based Condition Monitoring of Rotating Machinery. *Applied Sciences (Switzerland)*, 12(3). https://doi.org/10.3390/app12030972
- Venkatasubramanian, V., Rengaswamy, R., & Kavuri, S. N. (2003). A review of process fault detection and diagnosis. Part II: Qualitative models and search strategies. *Computers & Chemical Engineering*, 27(3), 313–326. https://doi.org/10.1016/s0098-1354(02)00161-8

- Venkatasubramanian, V., Rengaswamy, R., Kavuri, S. N., & Yin, K. (2003). A review of process fault detection and diagnosis. Part I: Quantitative model-based methods. *Computers & Chemical Engineering*, 27(3), 327–346. https://doi.org/10.1016/s0098-1354(02)00162-x
- Venkatasubramanian, V., Rengaswamy, R., Yin, K., & Kavuri, S. N. (2003). A review of process fault detection and diagnosis. Part III: Process history based methods. *Computers and Chemical Engineering*, 27, 327–346. www.elsevier.com/locate/compchemeng
- Verkhoglyad, A. G., Kuropyatnik, I. N., Bazovkin, V. M., & Kuryshev, G. L. (2008). Infrared diagnostics of cracks in railway carriage wheels. *Russian Journal of Nondestructive Testing*, 44(10), 664–668. https://doi.org/10.1134/S1061830908100021
- Wan, T. H., Tsang, C. W., Hui, K., & Chung, E. (2023). Anomaly detection of train wheels utilizing short-time Fourier transform and unsupervised learning algorithms. *Engineering Applications of Artificial Intelligence*, 122(February). https://doi.org/10.1016/j.engappai.2023.106037
- Wang, W., Guo, J., & Liu, Q. (2013). Experimental study on wear and spalling behaviors of railway wheel. *Chinese Journal of Mechanical Engineering (English Edition)*, 26(6), 1243–1249. https://doi.org/10.3901/CJME.2013.06.1243
- Wang, W., He, Q., Cui, Y., & Li, Z. (2018). Joint Prediction of Remaining Useful Life and Failure Type of Train Wheelsets: Multitask Learning Approach. *Journal of Transportation Engineering, Part* A: Systems, 144(6). https://doi.org/10.1061/jtepbs.0000113
- Xiaoyi, H., Haoran, Z., Zhikun, S., Yinqing, H., & Lan, L. (2018). Study on influence of high-order wheel polygon wear on dynamic performance of high-speed EMU vehicle. *11th International Conference on Contact Mechanics and Wear of Rail/Wheel Systems, Delft, The Netherlands.*
- Xie, B., Chen, S., Xu, M., Yang, Y., & Wang, K. (2022). Polygonal Wear Identification of Wheels Based on Optimized Multiple Kernel Extreme Learning Machine. *Lixue Xuebao/Chinese Journal* of Theoretical and Applied Mechanics, 54(7), 1797–1806. https://doi.org/10.6052/0459-1879-22-083
- Xiong, L., Lv, L., Jiang, Y., Hua, C., & Dong, D. (2022). Multi-fault Classification of Train Wheelset System. *Journal of Physics: Conference Series*, 2184(1). https://doi.org/10.1088/1742-6596/2184/1/012020
- Xu, G., Hou, D., Qi, H., & Bo, L. (2021). High-speed train wheel set bearing fault diagnosis and prognostics: A new prognostic model based on extendable useful life. *Mechanical Systems and Signal Processing*, 146. https://doi.org/10.1016/j.ymssp.2020.107050
- Xu, M., & Yao, H. (2023). Fault diagnosis method of wheelset based on EEMD-MPE and support vector machine optimized by quantum-behaved particle swarm algorithm. *Measurement: Journal of the International Measurement Confederation*, 216(March). https://doi.org/10.1016/j.measurement.2023.112923
- Yan, B., Ma, X., Huang, G., & Zhao, Y. (2021). Two-stage physics-based Wiener process models for online RUL prediction in field vibration data. *Mechanical Systems and Signal Processing*, 152, 107378. https://doi.org/10.1016/j.ymssp.2020.107378
- Ye, Y., Huang, C., Zeng, J., Zhou, Y., & Li, F. (2023). Shock detection of rotating machinery based on activated time-domain images and deep learning: An application to railway wheel flat detection. *Mechanical Systems and Signal Processing*, 186(May 2022). https://doi.org/10.1016/j.ymssp.2022.109856
- Ye, Y., Shi, D., Krause, P., Tian, Q., & Hecht, M. (2020). Wheel flat can cause or exacerbate wheel polygonization. Vehicle System Dynamics, 58(10), 1575–1604. https://doi.org/10.1080/00423114.2019.1636098
- Ye, Y., Zhu, B., Huang, P., & Peng, B. (2022). OORNet: A deep learning model for on-board condition monitoring and fault diagnosis of out-of-round wheels of high-speed trains. *Measurement: Journal* of the International Measurement Confederation, 199(February), 111268. https://doi.org/10.1016/j.measurement.2022.111268
- Zhang, K., Li, Y., Scarf, P., & Ball, A. (2011). Feature selection for high-dimensional machinery fault diagnosis data using multiple models and Radial Basis Function networks. *Neurocomputing*, 74(17), 2941–2952. https://doi.org/10.1016/j.neucom.2011.03.043
- Zurek, Z. H. (2006). Magnetic monitoring of the fatigue process of the rim material of railway wheel sets. *NDT and E International*, *39*(8), 675–679. https://doi.org/10.1016/j.ndteint.2005.12.004